WASHINGTON



\$20.7 billion

Total Grants

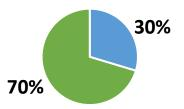
\$2,662

7.8 millionTotal Population

Total Grants Per Capita

How much goes to Medicaid in Washington?

\$1,872

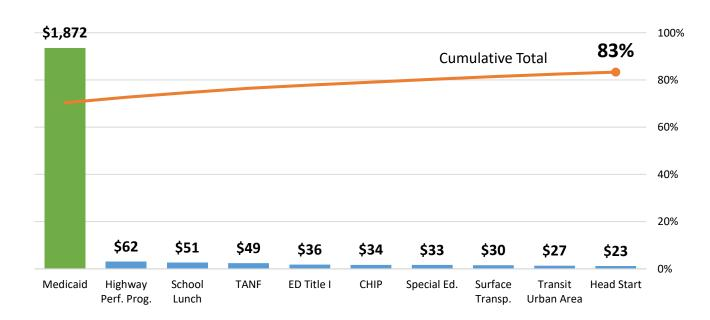


\$789
Non-Medicaid

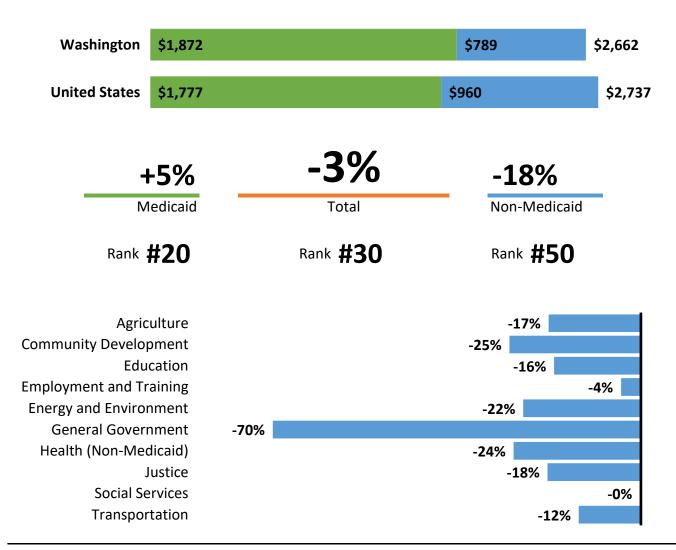
How much goes to other budget categories in Washington?

\$294	\$212	\$120	\$87	\$76
Social Services	Transportation	Education	Health	Other

How much goes to the top 10 programs in Washington?



How does Washington compare to the United States as a whole?



What major factors affect federal grants to Washington?

38 10% \$75,698

Median Age 12-Month Poverty Rate Per Capita Income

39 13% \$65,423

United States United States United States

50.0%Federal Medicaid Matching Rate (FMAP) for FY 2022

Adopted
Medicaid Expansion Status
(as of FY 2022)