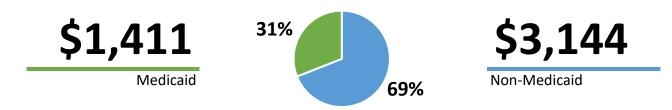
#### Per Capita Federal Grant Analysis FY 2022

# VIRGIN ISLANDS



\$397 million Total Grants Total Grants Per Capita

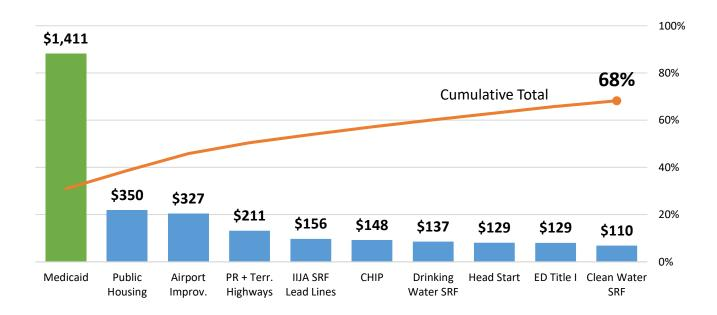
## How much goes to Medicaid in the Virgin Islands?

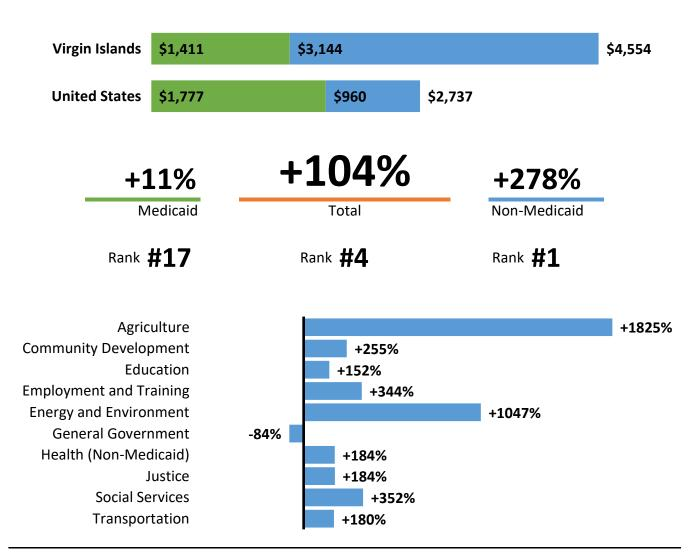


# How much goes to other budget categories in the Virgin Islands?

\$1,014	\$673	\$580	\$361	\$514
Social Services	Transportation	Energy/Env.	Education	Other

### How much goes to the top 10 programs in the Virgin Islands?





#### How does the Virgin Islands compare to the United States as a whole?

What major factors affect federal grants to the Virgin Islands?

No Data

Median Age

No Data

12-Month Poverty Rate

**39** United States **13%** United States

83.0%

Federal Medicaid Matching Rate (FMAP) for FY 2022 No Data

Per Capita Income

**\$65,423** United States

# Adopted

Medicaid Expansion Status (as of FY 2022)