UTAH



\$6.5 billion

Total Grants

\$1,925

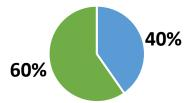
3.4 million

Total Population

Total Grants Per Capita

How much goes to Medicaid in Utah?





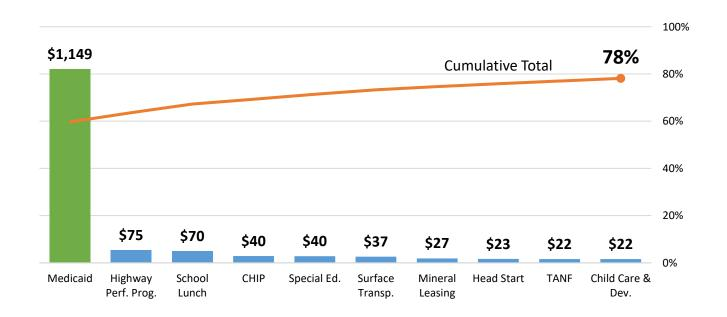
\$776

Non-Medicaid

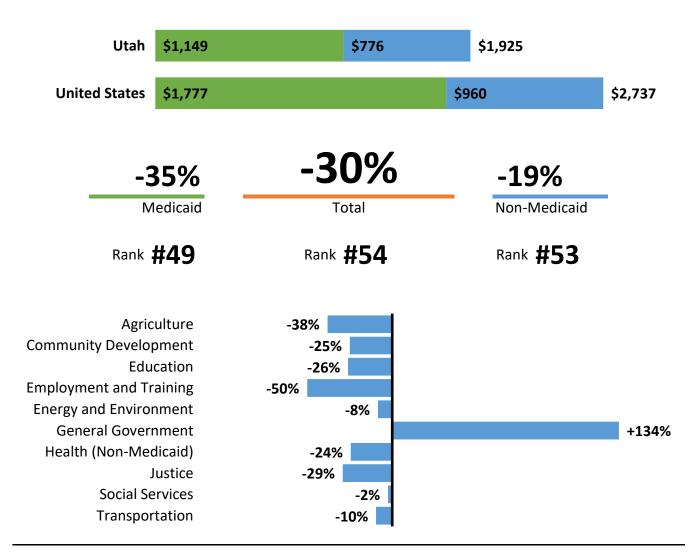
How much goes to other budget categories in Utah?

\$252	\$218	\$106	\$87	\$113
Social Services	Transportation	Education	Health	Other

How much goes to the top 10 programs in Utah?



How does Utah compare to the United States as a whole?



What major factors affect federal grants to Utah?



66.8%
Federal Medicaid Matching Rate
(FMAP) for FY 2022

Adopted
Medicaid Expansion Status

(as of FY 2022)