TEXAS



\$62.6 billion
Total Grants

\$2,083

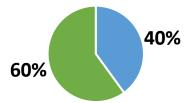
30 million

Total Population

Total Grants Per Capita

How much goes to Medicaid in Texas?



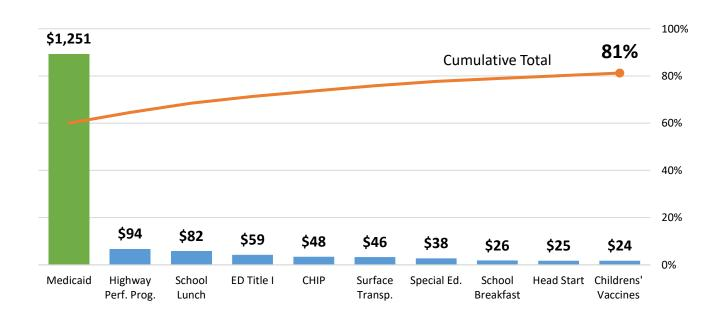


\$833
Non-Medicaid

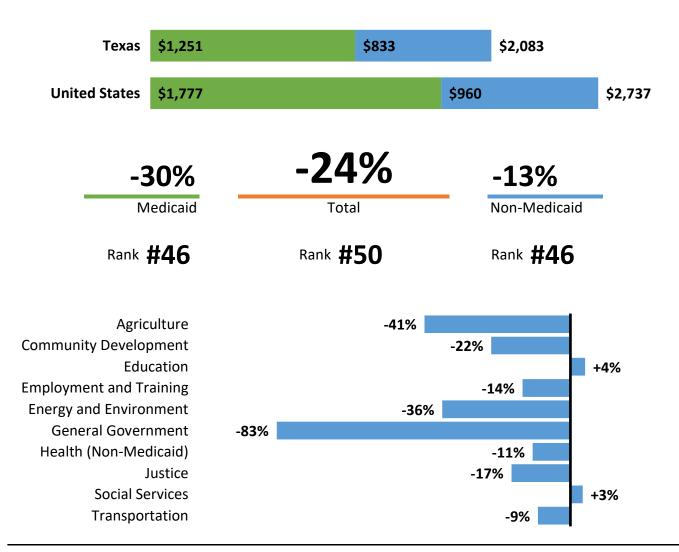
How much goes to other budget categories in Texas?

\$297	\$219	\$149	\$102	\$65
Social Services	Transportation	Education	Health	Other

How much goes to the top 10 programs in Texas?



How does Texas compare to the United States as a whole?



What major factors affect federal grants to Texas?



60.8%Federal Medicaid Matching Rate (FMAP) for FY 2022

Not Adopted

Medicaid Expansion Status (as of FY 2022)