TENNESSEE



\$15.6 billion

Total Grants

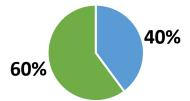
\$2,207

7.1 millionTotal Population

Total Grants Per Capita

How much goes to Medicaid in Tennessee?

\$1,327

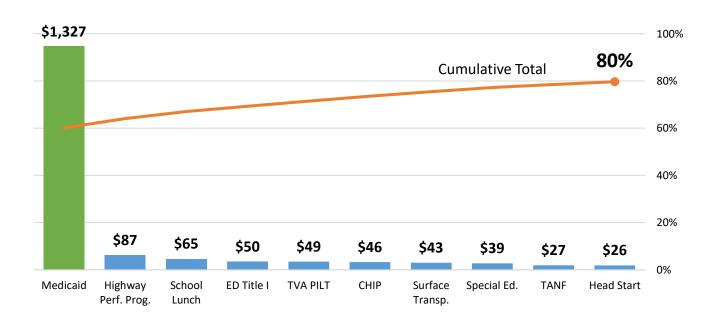


\$880
Non-Medicaid

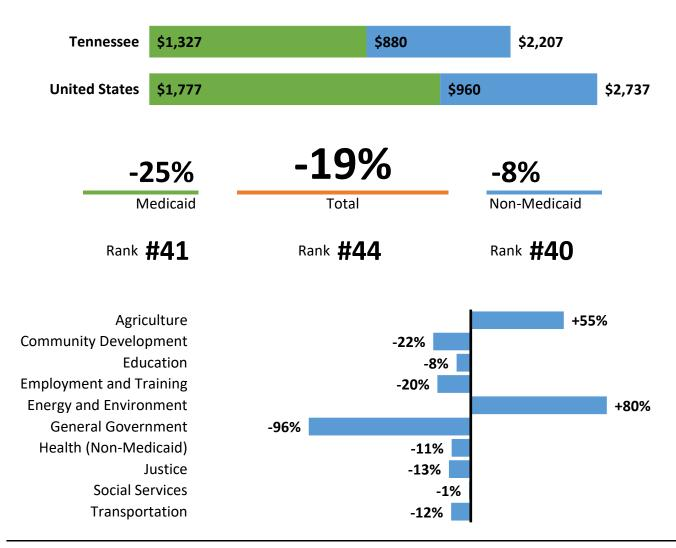
How much goes to other budget categories in Tennessee?

\$311	\$213	\$131	\$102	\$124
Social Services	Transportation	Education	Health	Other

How much goes to the top 10 programs in Tennessee?



How does Tennessee compare to the United States as a whole?



What major factors affect federal grants to Tennessee?



66.4%Federal Medicaid Matching Rate (FMAP) for FY 2022

Not Adopted

Medicaid Expansion Status (as of FY 2022)