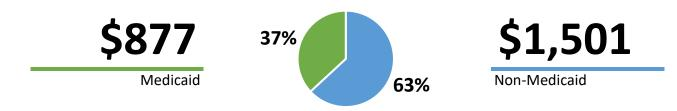
Per Capita Federal Grant Analysis FY 2022

SOUTH DAKOTA



\$2.2 billion Total Grants Total Grants Total Grants Per Capita

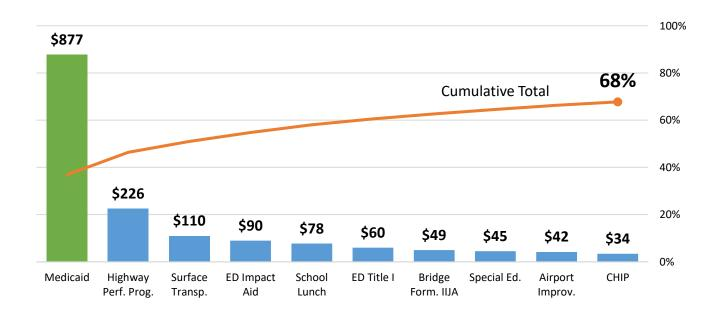
How much goes to Medicaid in South Dakota?

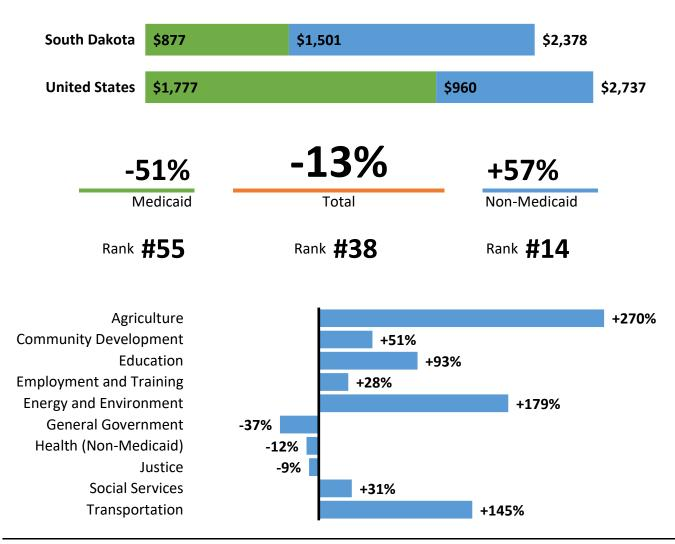


How much goes to other budget categories in South Dakota?

\$591	\$324	\$277	\$309
Transportation	Social Services	Education	Other

How much goes to the top 10 programs in South Dakota?





How does South Dakota compare to the United States as a whole?

What major factors affect federal grants to South Dakota?

39 Median Age

13%

12-Month Poverty Rate

39 United States **13%** United States

58.7%

Federal Medicaid Matching Rate (FMAP) for FY 2022 \$65,806

Per Capita Income

\$65,423 United States

Not Adopted

Medicaid Expansion Status (as of FY 2022)