SOUTH CAROLINA



\$10.3 billion

Total Grants

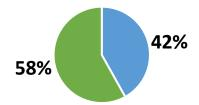
\$1,941

5.3 million Total Population

Total Grants Per Capita

How much goes to Medicaid in South Carolina?

\$1,128

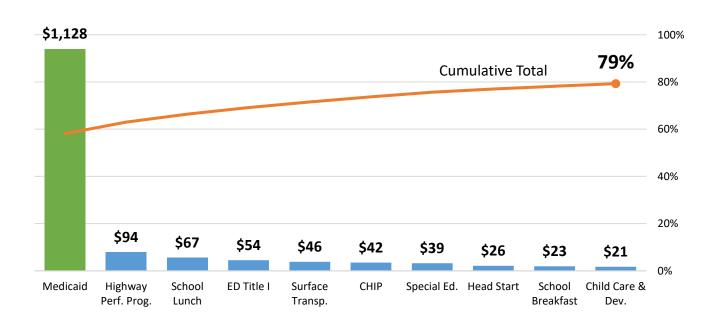


\$813
Non-Medicaid

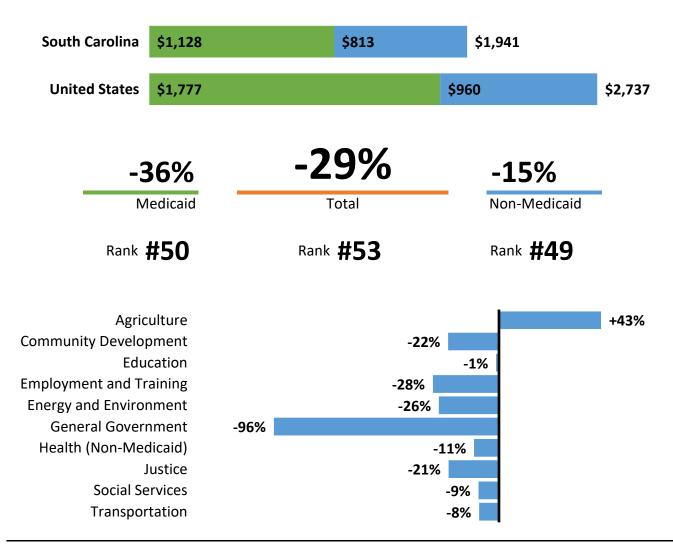
How much goes to other budget categories in South Carolina?

\$280	\$221	\$142	\$103	\$68
Social Services	Transportation	Education	Health	Other

How much goes to the top 10 programs in South Carolina?



How does South Carolina compare to the United States as a whole?



What major factors affect federal grants to South Carolina?



70.8%Federal Medicaid Matching Rate (FMAP) for FY 2022

Not Adopted

Medicaid Expansion Status (as of FY 2022)