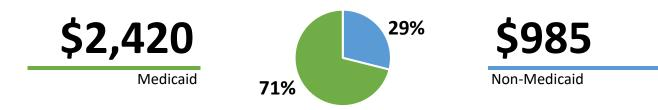
Per Capita Federal Grant Analysis FY 2022





\$44.2 billion Total Grants Total Grants Total Grants Per Capita It and the disciple in Despendiversion

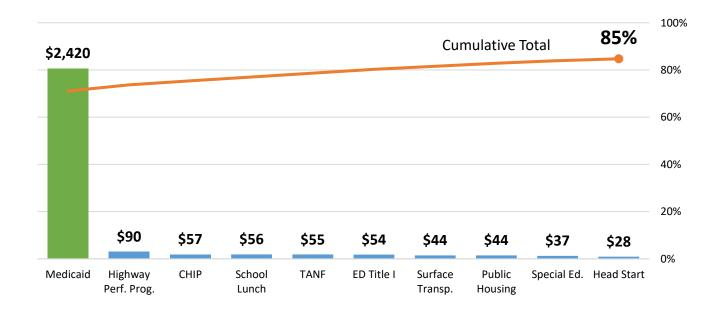
How much goes to Medicaid in Pennsylvania?

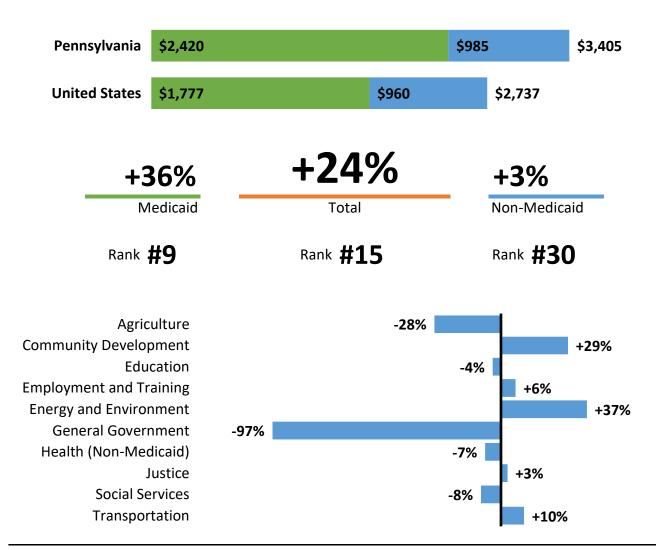


How much goes to other budget categories in Pennsylvania?

\$367	\$265	\$138	\$107	\$108
Social Services	Transportation	Education	Health	Other

How much goes to the top 10 programs in Pennsylvania?





How does Pennsylvania compare to the United States as a whole?

What major factors affect federal grants to Pennsylvania?

41 Median Age

12-Month Poverty Rate

39 United States **13%** United States

52.7%

Federal Medicaid Matching Rate (FMAP) for FY 2022 **\$65,167** Per Capita Income

\$65,423

United States

Adopted

Medicaid Expansion Status (as of FY 2022)