## **OKLAHOMA**



\$10.5 billion

Total Grants

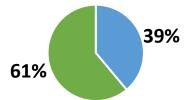
\$2,600

**4 million**Total Population

**Total Grants Per Capita** 

How much goes to Medicaid in Oklahoma?

\$1,589



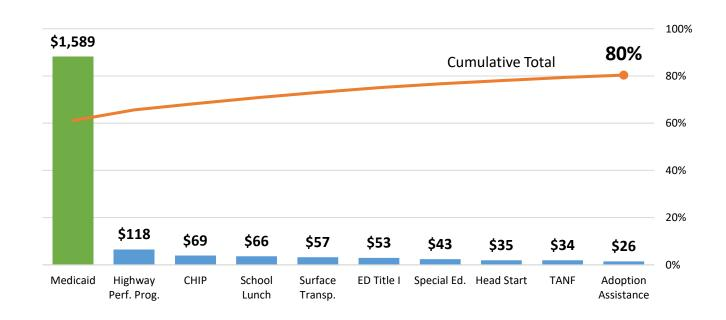
\$1,012

Non-Medicaid

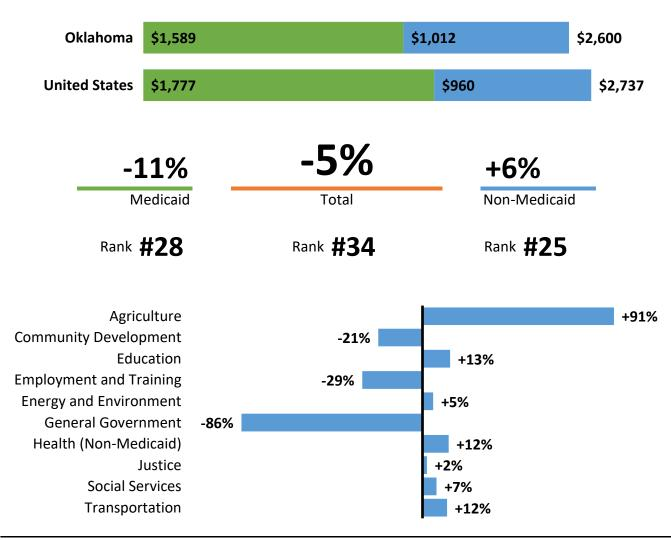
How much goes to other budget categories in Oklahoma?



How much goes to the top 10 programs in Oklahoma?



## How does Oklahoma compare to the United States as a whole?



## What major factors affect federal grants to Oklahoma?



**68.3%**Federal Medicaid Matching Rate (FMAP) for FY 2022

Adopted

Medicaid Expansion Statu

Medicaid Expansion Status (as of FY 2022)