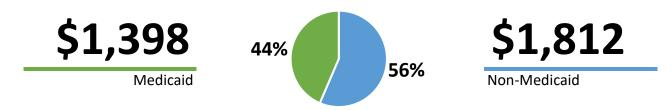
#### Per Capita Federal Grant Analysis FY 2022

# NORTH DAKOTA



\$2.5 billion Total Grants For Capita Total Population

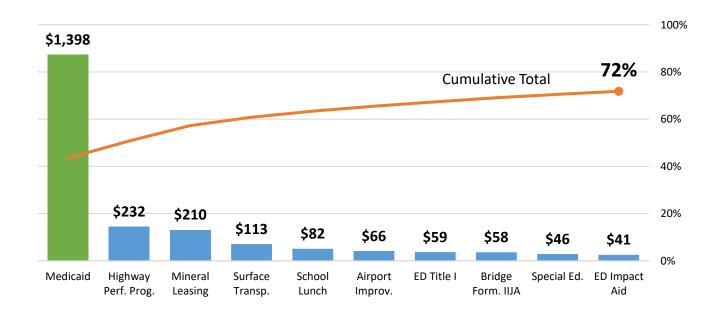
## How much goes to Medicaid in North Dakota?

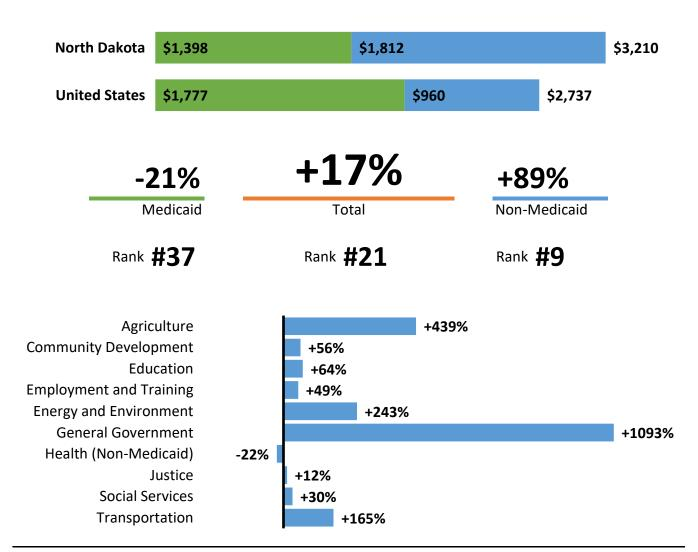


# How much goes to other budget categories in North Dakota?

\$639	\$399	\$235	\$214	\$326
Transportation	Social Services	Education	Gen. Gov.	Other

### How much goes to the top 10 programs in North Dakota?





#### How does North Dakota compare to the United States as a whole?

What major factors affect federal grants to North Dakota?

**36** Median Age

12-Month Poverty Rate

**39** United States **13%** United States

53.6%

Federal Medicaid Matching Rate (FMAP) for FY 2022 \$66,184

Per Capita Income

**\$65,423** United States

# Adopted

Medicaid Expansion Status (as of FY 2022)