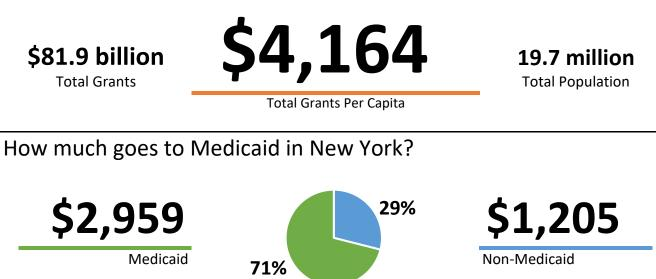
### Per Capita Federal Grant Analysis FY 2022

# **NEW YORK**

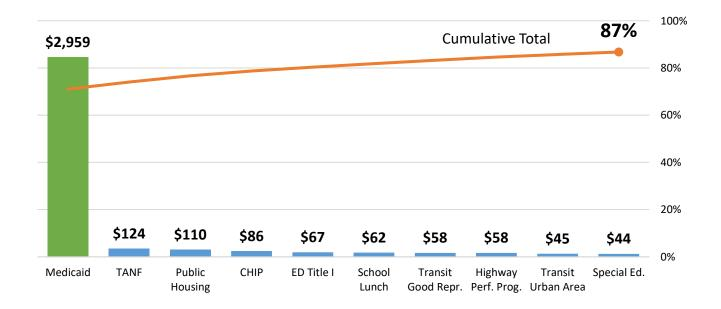


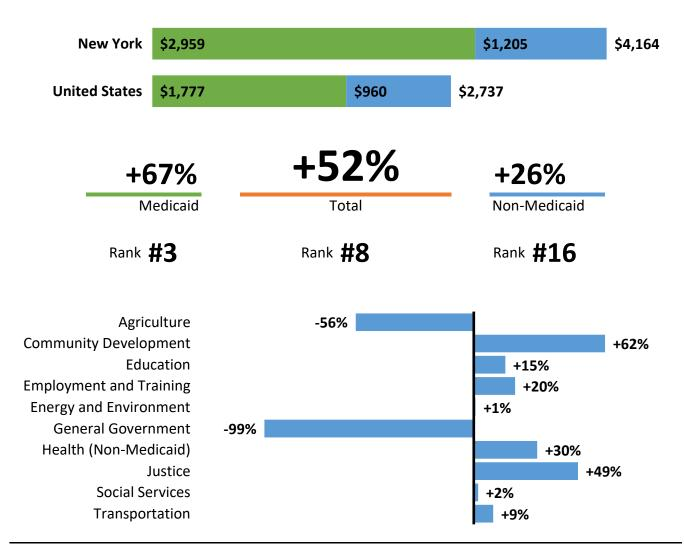


## How much goes to other budget categories in New York?

\$532	\$263	\$165	\$149	\$96
Social Services	Transportation	Education	Health	Other

#### How much goes to the top 10 programs in New York?





#### How does New York compare to the United States as a whole?

What major factors affect federal grants to New York?

**40** Median Age

14% 12-Month Poverty Rate

**39** United States **13%** United States

50.0%

Federal Medicaid Matching Rate (FMAP) for FY 2022 \$78,089

Per Capita Income

**\$65,423** United States

# Adopted

Medicaid Expansion Status (as of FY 2022)