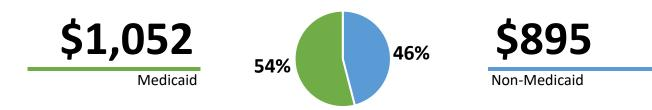
### Per Capita Federal Grant Analysis FY 2022

# NEW HAMPSHIRE



\$2.7 billion Total Grants Total Grants Per Capita

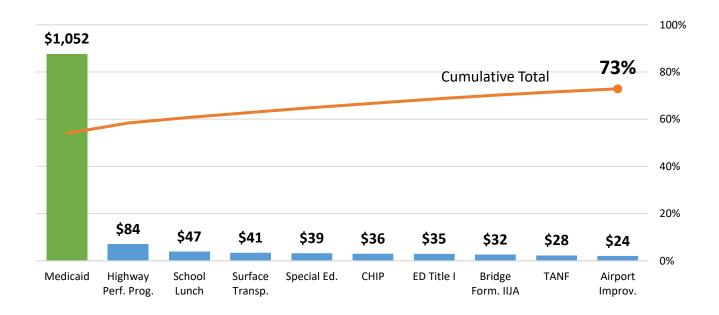
### How much goes to Medicaid in New Hampshire?

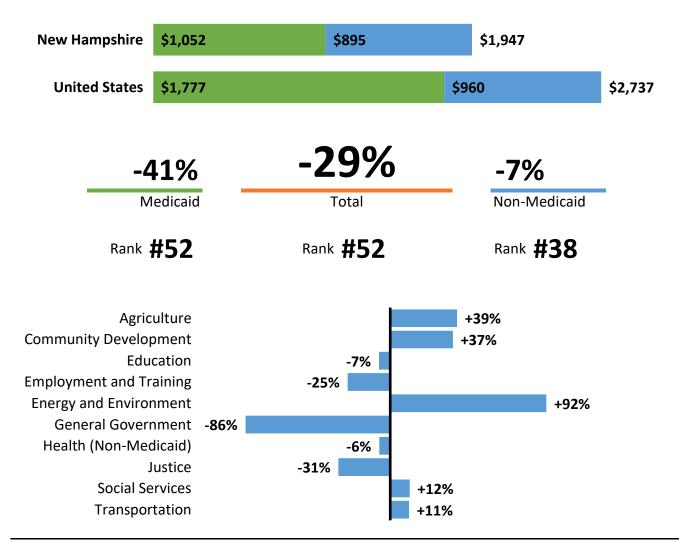


## How much goes to other budget categories in New Hampshire?

\$268	\$247	\$134	\$107	\$139
Transportation	Social Services	Education	Health	Other

#### How much goes to the top 10 programs in New Hampshire?





#### How does New Hampshire compare to the United States as a whole?

What major factors affect federal grants to New Hampshire?

**43** Median Age

7% 12-Month Poverty Rate

**39** United States **13%** United States

50.0%

Federal Medicaid Matching Rate (FMAP) for FY 2022 \$74,663

Per Capita Income

**\$65,423** United States

# Adopted

Medicaid Expansion Status (as of FY 2022)