## **NEBRASKA**



\$4.5 billion

Total Grants

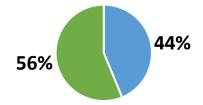
\$2,293

**2 million**Total Population

**Total Grants Per Capita** 

How much goes to Medicaid in Nebraska?

\$1,290

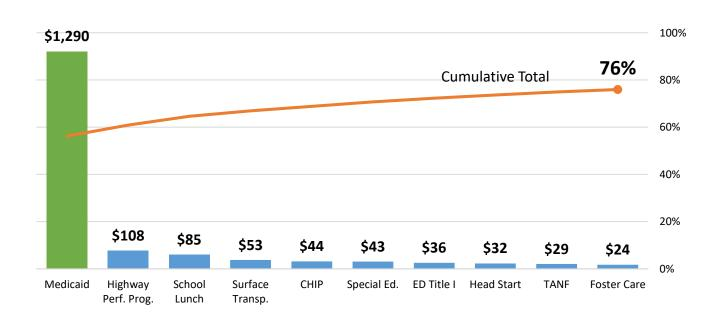


**\$1,004**Non-Medicaid

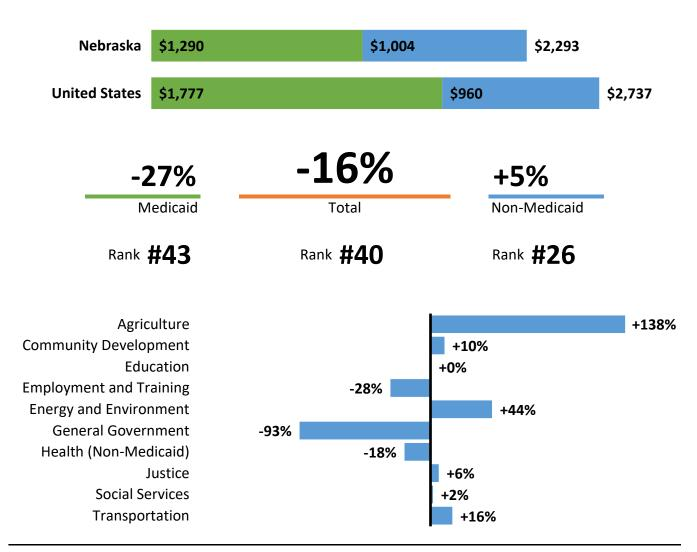
How much goes to other budget categories in Nebraska?



How much goes to the top 10 programs in Nebraska?



## How does Nebraska compare to the United States as a whole?



What major factors affect federal grants to Nebraska?

37 11% \$63,321

Median Age 12-Month Poverty Rate Per Capita Income

39 13% \$65,423

United States United States United States

**57.8%**Federal Medicaid Matching Rate (FMAP) for FY 2022

Adopted
Medicaid Expansion Status
(as of FY 2022)