## **MONTANA**



\$3.8 billion
Total Grants

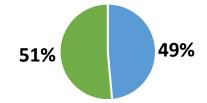
\$3,389

Total Grants Per Capita

**1.1 million** Total Population

How much goes to Medicaid in Montana?

\$1,743
Medicaid



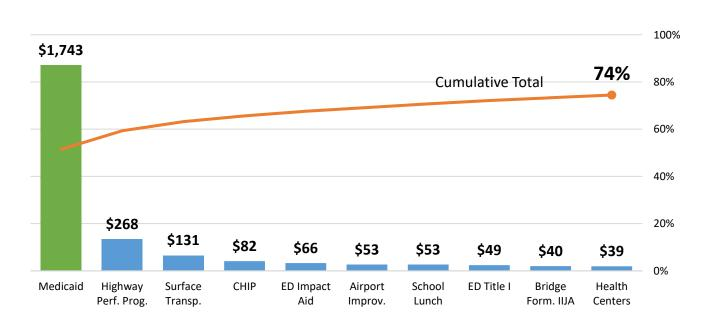
\$1,646

Non-Medicaid

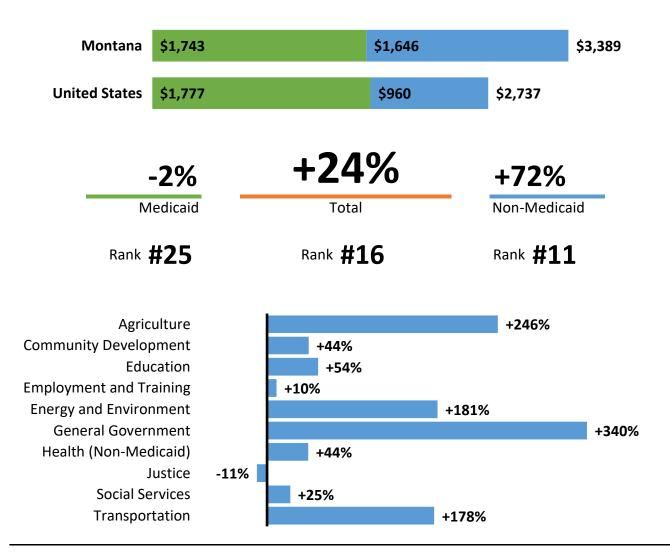
How much goes to other budget categories in Montana?

\$669	\$318	\$221	\$165	\$272
Transportation	Social Services	Education	Health	Other

How much goes to the top 10 programs in Montana?



## How does Montana compare to the United States as a whole?



## What major factors affect federal grants to Montana?



**64.9%**Federal Medicaid Matching Rate (FMAP) for FY 2022

Adopted
Medicaid Expansion Status

(as of FY 2022)