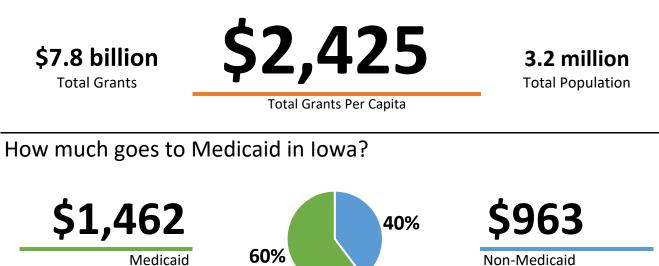
Per Capita Federal Grant Analysis FY 2022

IOWA

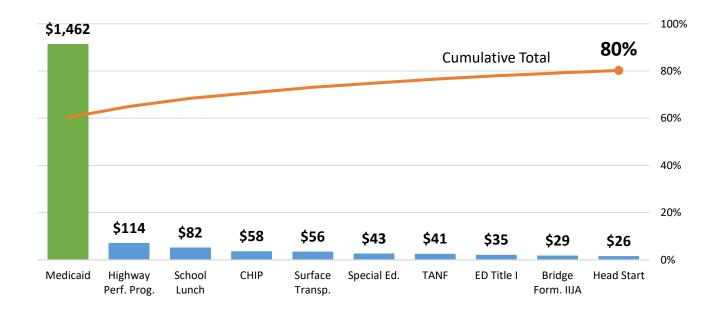


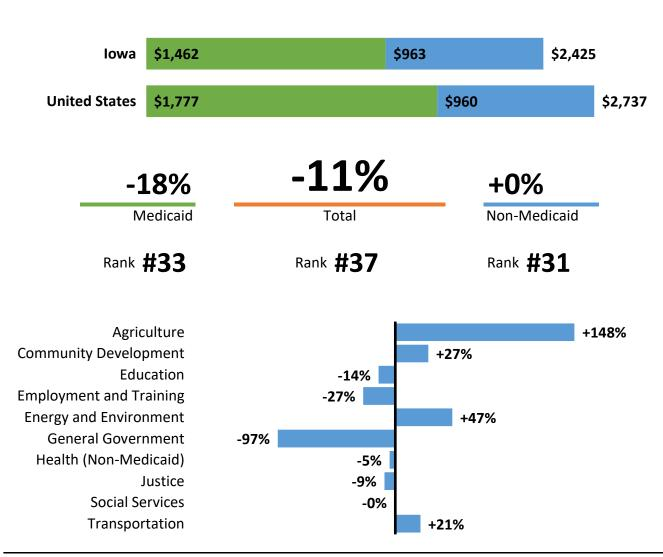


How much goes to other budget categories in Iowa?

\$325	\$291	\$124	\$109	\$115
Social Services	Transportation	Education	Health	Other

How much goes to the top 10 programs in Iowa?





How does lowa compare to the United States as a whole?

What major factors affect federal grants to lowa?

39 Median Age 11% 12-Month Poverty Rate

39 United States **13%** United States

62.1%

Federal Medicaid Matching Rate (FMAP) for FY 2022 \$58,905

Per Capita Income

\$65,423 United States

Adopted

Medicaid Expansion Status (as of FY 2022)