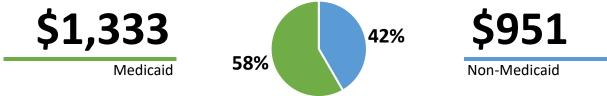
Per Capita Federal Grant Analysis FY 2022

ILLINOIS

FY 2022



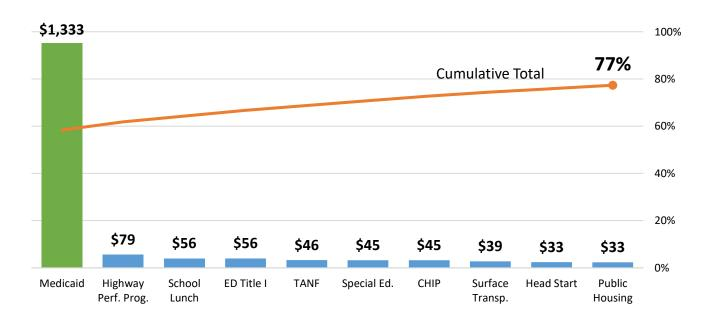
\$28.7 billion Total Grants	\$2,284	12.6 million Total Population
	Total Grants Per Capita	-
How much goes to	Medicaid in Illinois?	

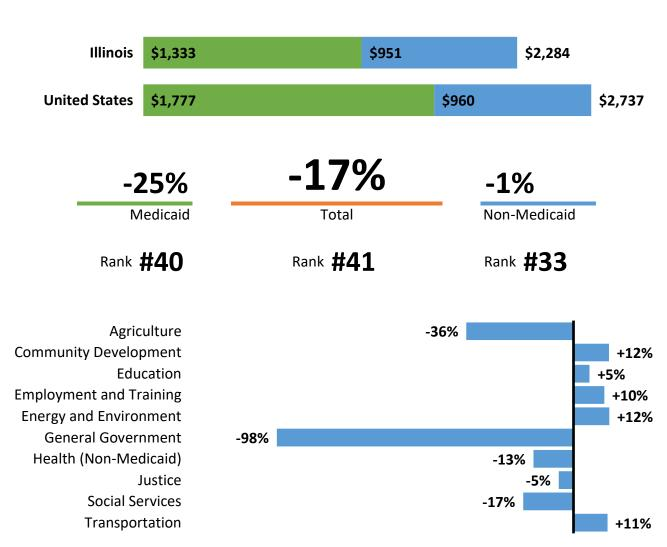


How much goes to other budget categories in Illinois?

\$339	\$268	\$151	\$99	\$93
Social Services	Transportation	Education	Health	Other

How much goes to the top 10 programs in Illinois?





How does Illinois compare to the United States as a whole?

What major factors affect federal grants to Illinois?

39 Median Age

12-Month Poverty Rate

39 United States **13%** United States

51.1%

Federal Medicaid Matching Rate (FMAP) for FY 2022 \$68,822

Per Capita Income

\$65,423 United States

Adopted

Medicaid Expansion Status (as of FY 2022)