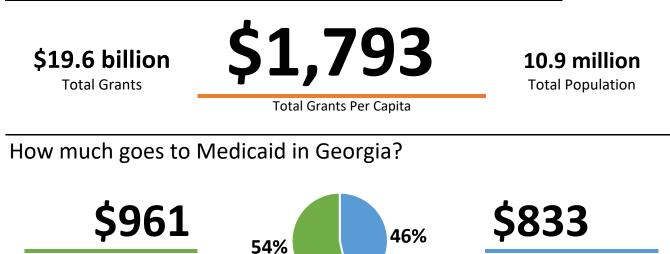
Per Capita Federal Grant Analysis FY 2022

Medicaid

GEORGIA

FF IS

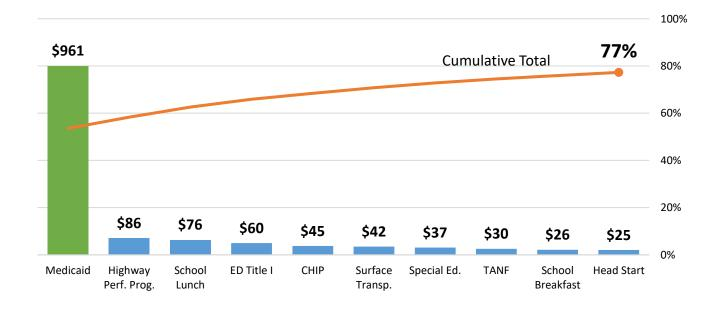
Non-Medicaid

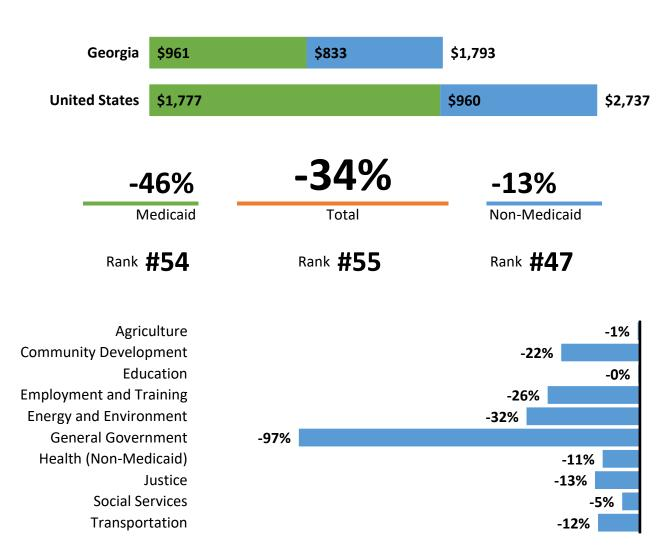


How much goes to other budget categories in Georgia?

\$311	\$212	\$143	\$103	\$64
Social Services	Transportation	Education	Health	Other

How much goes to the top 10 programs in Georgia?





How does Georgia compare to the United States as a whole?

What major factors affect federal grants to Georgia?

38 Median Age

13% 12-Month Poverty Rate

39 United States **13%** United States

66.9%

Federal Medicaid Matching Rate (FMAP) for FY 2022 **\$57,129** Per Capita Income

\$65,423 United States

Not Adopted

Medicaid Expansion Status (as of FY 2022)