## DISTRICT OF COLUMBIA



\$4.7 billion

Total Grants

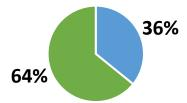
\$7,070

**671,803** Total Population

**Total Grants Per Capita** 

How much goes to Medicaid in the District of Columbia?



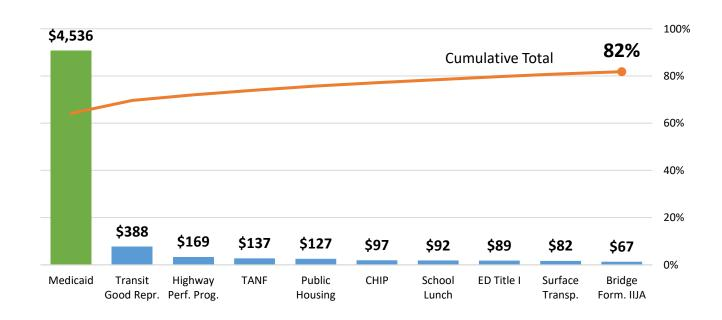


\$2,534
Non-Medicaid

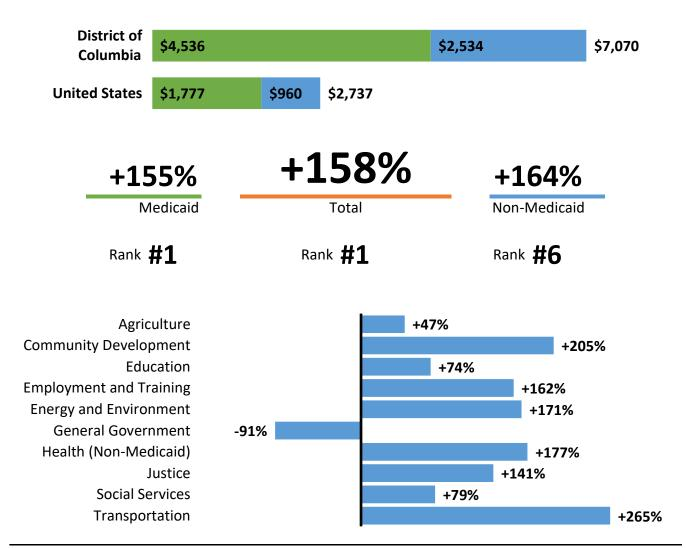
How much goes to other budget categories in the District of Columbia?



How much goes to the top 10 programs in the District of Columbia?



How does the District of Columbia compare to the United States as a whole?



What major factors affect federal grants to the District of Columbia?



**70.0%**Federal Medicaid Matching Rate (FMAP) for FY 2022

Adopted
Medicaid Expansion Status
(as of FY 2022)