CONNECTICUT



\$9.9 billion

Total Grants

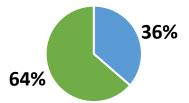
\$2,724

Total Grants Per Capita

3.6 millionTotal Population

How much goes to Medicaid in Connecticut?

\$1,733

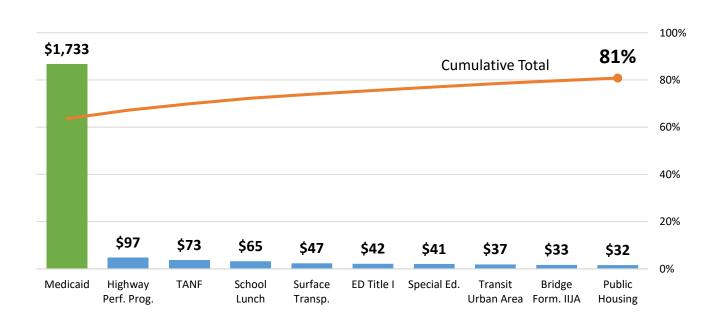


\$990 Non-Medicaid

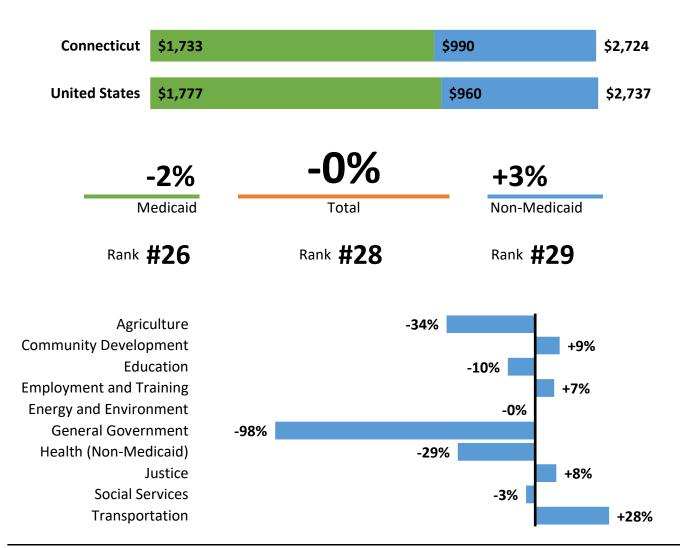
How much goes to other budget categories in Connecticut?



How much goes to the top 10 programs in Connecticut?



How does Connecticut compare to the United States as a whole?



What major factors affect federal grants to Connecticut?

41 10% \$84,972

Median Age 12-Month Poverty Rate Per Capita Income

39 13% \$65,423

United States United States United States

50.0%Federal Medicaid Matching Rate (FMAP) for FY 2022

Adopted
Medicaid Expansion Status

ledicaid Expansion Status (as of FY 2022)