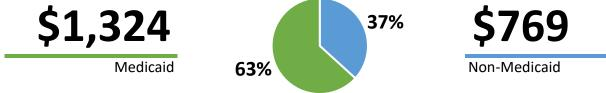
Per Capita Federal Grant Analysis FY 2022

COLORADO



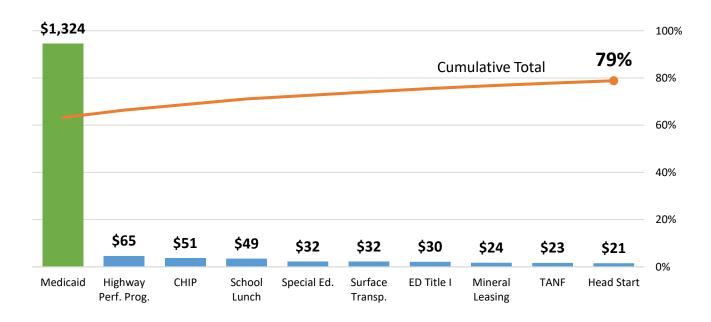


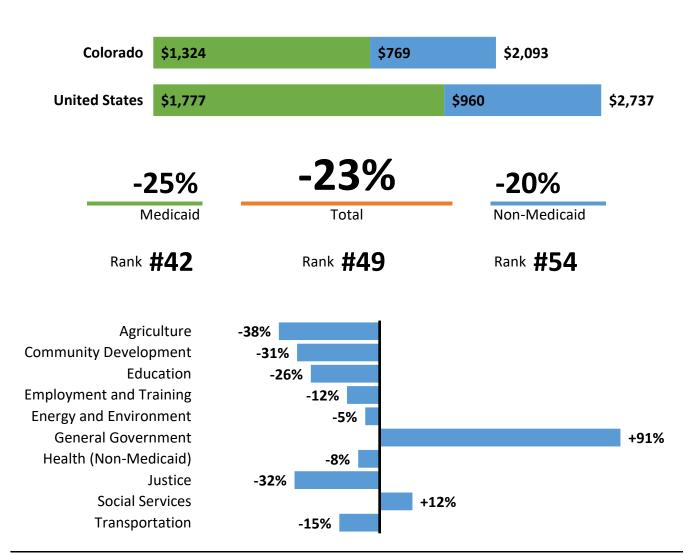


How much goes to other budget categories in Colorado?

\$242	\$204	\$106	\$105	\$112
Social Services	Transportation	Education	Health	Other

How much goes to the top 10 programs in Colorado?





How does Colorado compare to the United States as a whole?

What major factors affect federal grants to Colorado?

38 Median Age

9% 12-Month Poverty Rate

39 United States **13%** United States

50.0%

Federal Medicaid Matching Rate (FMAP) for FY 2022 **\$74,167** Per Capita Income

> **\$65,423** United States

Adopted

Medicaid Expansion Status (as of FY 2022)