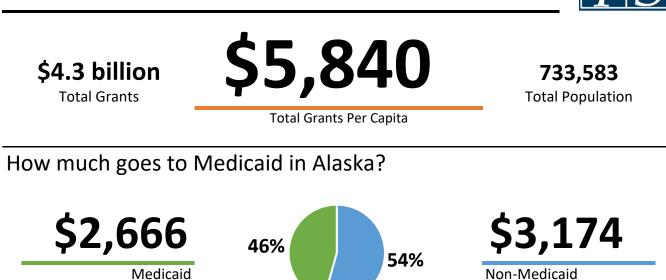
Per Capita Federal Grant Analysis FY 2022

ALASKA

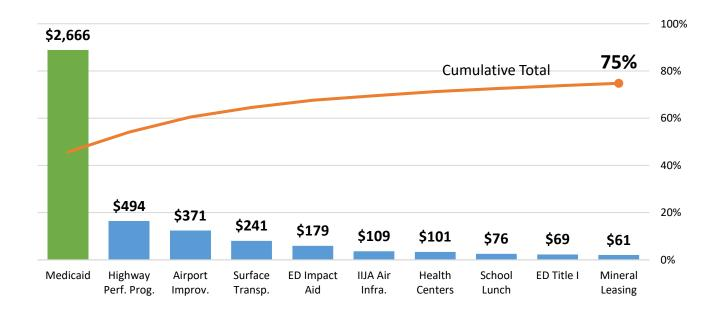


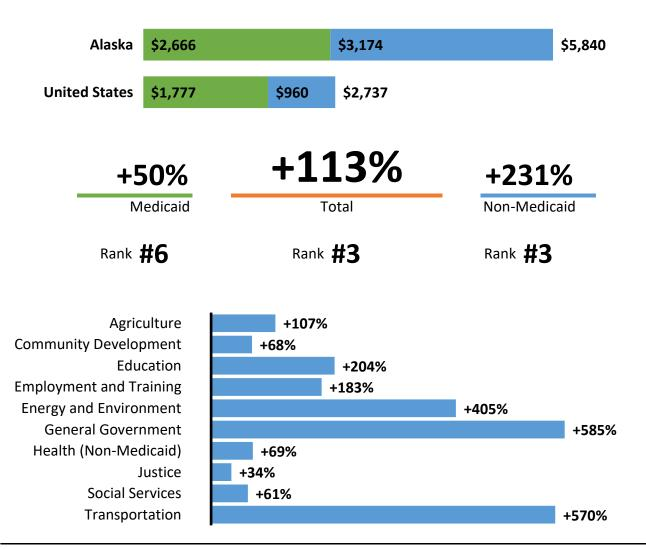


How much goes to other budget categories in Alaska?

\$1,613	\$477	\$437	\$647
Transportation	Social Services	Education	Other

How much goes to the top 10 programs in Alaska?





How does Alaska compare to the United States as a whole?

What major factors affect federal grants to Alaska?

36 Median Age

11% 12-Month Poverty Rate

39 United States **13%** United States

50.0%

Federal Medicaid Matching Rate (FMAP) for FY 2022 \$68,919

Per Capita Income

\$65,423 United States

Adopted

Medicaid Expansion Status (as of FY 2022)